

# Psicología Educativa



https://journals.copmadrid.org/psed

# A Bibliometric Analysis of Publications in the Web of Science Category of Educational Psychology in the Last Two Decades

Daniel Hernández-Torrano<sup>a</sup> and Yuh-Shan Ho<sup>b</sup>

<sup>a</sup>Nazarbayev University, Graduate School of Education, Kazakhstan; <sup>b</sup>Trend Research Centre, Asia University, Taiwan

#### ARTICLE INFO

Article history: Received 22 January 2021 Accepted 9 April 2021 Available online 30 April 2021

Keywords: Educational psychology Review Bibliometric Web of Science Core Collection SSCI

Palabras clave: Psicología educativa Revisión Bibliométrica Web of Science Core Collection SSCI

#### ABSTRACT

Educational psychology is a discipline with a relatively long and intricate history. This study contributes to the understanding of the most recent developments of educational psychology research through the exploration of 35,210 articles published in all journals indexed in the Web of Science educational psychology category for the 2000-2019 period. The results of the study show that the volume of research on educational psychology has doubled during this period and a few journals accumulate most of the research produced in the discipline. Most studies have been published in the English language and in the United States, although research produced in China has experienced the greatest growth. Recent research on educational psychology has predominantly addressed 16 research themes over the last 20 years, although research on child-age students, teaching and teacher education, learning and education, assessment and testing, socio-cultural diversity, learning environments, and educational measurement have captured the greatest attention.

# Análisis bibliográfico de publicaciones en la categoría de psicología educativa de Web of Science en los dos últimos decenios

RESUMEN

La Psicología educativa es una disciplina con una historia relativamente larga e intrincada. Este estudio ayuda a conocer los desarrollos más recientes de la investigación en psicología educativa a través de la exploración de 35,210 artículos publicados en todas las revistas indexadas en la categoría de psicología educativa de Web of Science durante el período 2000-2019. Los resultados del estudio muestran que el volumen de investigación en psicología educativa se ha duplicado durante este período y unas cuantas revistas acumulan la mayor parte de la investigación producida en esta disciplina. La mayoría de los estudios se han publicado en inglés en Estados Unidos, aunque la investigación desarrollada en China ha experimentado el mayor crecimiento. Investigaciones recientes en psicología educativa abordan sobre todo 16 temas de investigación en los últimos 20 años, aunque la investigación en estudiantes en edad infantil, en enseñanza y educación del profesorado, aprendizaje y educación, evaluación y pruebas, diversidad sociocultural, entornos de aprendizaje y medición educativa han captado la mayor atención.

Educational psychology is a discipline with a relatively long and intricate history (Alexander et al., 2012; Berliner, 2006; Zimmerman & Schunk, 2003). There is widespread agreement that modern educational psychology begins with the birth of psychology at the hands of Williams James in the late 19th century and the work of G. Stanley Hall, J. Dewey, and especially Edward L. Thorndike, who wrote what is considered the first text in educational psychology. However, it is not until 1920 when educational psychology is commonly recognized as a separate branch of psychology (Glover & Ronning, 1987).

Over the last 100 years, educational psychology has evolved to become a distinctive and mature discipline (Glover & Ronning, 1987;

Miller & Reynolds, 2003). Keathley-Herring et al. (2016) define the maturity of a field or discipline based on "how and to what extent that area has developed over time, with a special interest in the creation, growth, and dissemination of knowledge" (p. 939). According to the authors, the maturity of a field is determined by a wide variety of criteria, including publication characteristics (publication quantity), research design characteristics (the rigor of methods), theoretical characteristics (development of new theories and applicability of theories), content characteristics (variety of themes, connections between sub-themes), impact (author prominence), diffusion (the existence of communities of practice and professional associations), and academic and research infrastructure (academic programs).

Cite this article as: Hernández-Torrano, D., & Ho, Y. S. (2021). A bibliometric analysis of publications in the web of science category of educational psychology in the last two decades. *Psicología Educativa*, 27(2), 101-113. https://doi.org/10.5093/psed2021a19

Correspondence: ysho@asia.edu.tw (Yuh-Shan Ho).

The maturity of educational psychology as a discipline in terms of dissemination and infrastructure is evident with the existence of numerous professional organizations such as the Association of Educational Psychologists (AEP) in the United Kingdom, the Division 15 of the American Psychology Association in the United States, and the Canadian Association of Educational Psychology (CAEP) (Reynolds & Miller, 2012); the availability of undergraduate and postgraduate programs in educational psychology in many countries of the world (Kim et al., 2018); and the variety of academic conferences held every year. Other indicators of the maturity of the discipline include great volume and diversity of specialized journals (Hulac et al., 2016) and the wide array of educational psychology topics addressed in the literature, including cognition, behavioral learning, curriculum, individual differences and special populations, and educational measurement, statistics, testing, and instruction, with more recent publications emphasizing motivation and affective development, relational processes, socio-cultural contexts for learning and development, and technology (Craighead & Nemeroff, 2000; McInerney, 2005; Pressley & Roehrig, 2003; Reynolds & Miller, 2012). Despite its progressive maturation, educational psychology has suffered from an identity crisis since its inception and has long been characterized as a fragmented discipline. Scholars have perennially debated about its nature and unique features and tried to clarify the intimate ties but unclear boundaries with respect to related disciplines such as school psychology and counselling psychology (Glover & Ronning, 1987). This is further complicated by its interdisciplinary nature (Alexander, 2018; Craighead & Nemeroff, 2000; Harris, 2018), its broadening scope and constant evolution (McInerney, 2005; Pressley & Roehrig, 2003; Zimmerman & Schunk, 2003), and the divergence of theoretical, methodological, and contextual perspectives that underpin the discipline (Bredo, 2016; Miller & Reynolds, 2003; Penuel & Frank, 2016).

To address some of these issues, scholars have, for some time, attempted to synthesize the research and narrative literature on educational psychology to offer researchers, practitioners, policymakers, and the general public insights to support the effective development and application of psychological principles to educational practice. Such syntheses are important because they envision past, present, and future developments of a discipline. In this context, bibliometrics has been proposed as a valuable approach to map vast amounts of research available disciplines and to describe their developmental trends and status in a comprehensive, systematic, and replicable manner (Linnenluecke et al., 2020). Bibliometrics can be generally defined as "a set of quantitative methods used to measure, track, and analyze printbased scholarly literature" (Roemer & Borchardt, 2015, p. 234). Bibliometrics are typically used to describe and assess journal, country/region, institution, and author rankings in terms of productivity, and to reveal patterns of similarity and collaboration (Andres, 2009).

Bibliometric approaches have been progressively incorporated into the social sciences to map disciplines, fields, and selected topics (Ivanović & Ho, 2019; Wang & Ho, 2019). Bibliometric reviews of research in global psychology are available exploring both the general literature (Krampen 2016; Krampen et al. 2011; Ho & Hartley, 2016) and specialized journals in the discipline (Jennings et al., 2008; Milfont & Page, 2013; Mintegi et al., 2011; Reutzel & Mohr, 2015; Tur-Porcar et al., 2018). Similar procedures have been implemented to map psychological research in particular geographical regions such as Asia (Haslam & Kashima, 2010), Europe (Íñiguez-Rueda et al., 2008; Schui & Krampen, 2007), South America (Fierro et al., 2018), and the post-Soviet countries (Fedorov, 2019; Lovakov & Agadullina, 2019). Researchers have also used bibliometric approaches to map the literature produced in several branches of psychology, such as positive psychology (Schui & Krampen 2010), personality psychology (Allik, 2013), and applied psychology (Romeo et al., 2017).

Educational psychology is not an exception, and bibliometric studies have also been widely conducted to explore the development and structure of the discipline as well as closely related areas, such as school psychology (Begeny et al., 2018; Begeny et al., 2019; Carper & Williams, 2004; Hulac et al., 2016; Kim et al., 2018; Kranzler et al., 2011; Liu & Oakland, 2016; Price et al., 2011; Wang et al., 2020). Moreover, several bibliometric studies have been published to review selected topics in educational psychology, such as e-learning, (Hung, 2012; Li et al., 2019), creativity (Hernández-Torrano & Ibrayeva, 2020; Long et al., 2014), and bullying (Fuentes Cabrera et al., 2019), among many others. The review of these articles is outside of the scope of this study.

The present study aims to further contribute to the understanding of the most recent development and structure of educational psychology research using a descriptive bibliometric approach. More specifically, this study provides an account of the evolution of educational psychology research over the last 20 years describing trends in publication language, volume and distribution of publications and citations, productivity and impact of core journals, predominance and collaboration patterns of countries and institutions in the field, and major research themes addressed in the field over the last two decades. With the help of this approach, the trends of scientific research in educational psychology and the hotspots in the discipline in the last 20 years can be identified and summarized. The data-driven approach used in this study synthesizes the most recent developments in educational psychology research and provides a comprehensive picture of the evolution of the scholarly interest in the discipline. The findings have the potential to inform future studies by identifying strengths and gaps in educational psychology research in terms of its growth patterns, impact, and coverage.

As in most of the previous bibliometric mappings of the educational psychology literature, the present study focuses on recent developments of the discipline (in our case, the period 2000-2019), and relies on research publications indexed in the Web of Science database, which is the most frequently used database for bibliometric research and is considered the "industry standard" in most disciplines (Ivanović & Ho, 2019). However, our approach differs from and complements previous studies in several important ways. First, we adopt an integrative approach and use the term educational psychology to encompass all research that has to do with the psychological and educational processes and outcomes associated with the teaching and learning of students in all stages of development, in contrast to previous studies that have examined related disciplines such as school psychology (Hulac et al., 2016; Liu & Oakland, 2016; Price et al., 2011) and selected topics (Fuentes Cabrera et al., 2019; Hernández-Torrano & Ibrayeva, 2020; Li et al., 2019). Second, previous studies have described the evolution of research on educational psychology by examining publications in a restricted number of specialized journals (Begeny et al., 2018; Begeny et al., 2019; Wang et al., 2020), targeting particular researchers or programs in the field (Hulac et al., 2016; Kranzler et al., 2011), or using keywords to identify relevant articles (Liu & Oakland, 2016). Our review provides a wider coverage of the extant literature, both in terms of volume and geographical representation, by examining all the articles published in journals indexed in the Social Science Citation Index (SSCI) Web of Science's category of educational psychology. Finally, we aim to identify the research themes that have captured the greatest attention in the field and their evolution over time (Mao et al., 2010), an issue that has not been comprehensively addressed in previous bibliometric reviews (Carper & Williams, 2004; Kranzler et al., 2011; Price et al., 2011).

#### Method

#### **Search Strategy**

Data relevant to the present study were derived from the Social Science Citation Index (SSCI) Web of Science Core Collection by Clarivate Analytics. The SSCI indexes a total of 3,485 journals across 58 Web of Science categories, and 60 of them are listed in the category of educational psychology in 2019 (Clarivate Analytics, 2020). All documents in the SSCI educational psychology category from 2000 to 2019 were retrieved (N = 43,374 documents) (updated on July 23, 2020). The search was filtered by type of document, and only journal articles were extracted because other document types do not contain complete descriptions of the research and the results (Ho et al. 2010). No other filters were applied when selecting the documents for analysis (e.g., publication language). This yielded a total of 35,210 articles, which were retained and analyzed in the present study (see Figure 1). Metadata from these articles was downloaded into a spreadsheet, manually coded, and analyzed using Microsoft Excel 2016 basic functions such as "Filter", "Pivot Table Wizard", Convert Text to Columns Wizard, and "Insert" function: "CONCATENATE", "RANK", "COUNTA", "VLOOKUP", "PROPER", and "LOWER" following Li and Ho (2008) and Ho and Fu (2016).

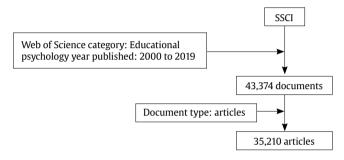


Figure 1. Search Strategy.

In this study, we use the corresponding author term instead of the reprint author term used in the SSCI database (Ho, 2012). Where authorship is unspecified in a single-author article, the single author was coded as both first and corresponding author. Similarly, in a single-institution article, the institution is classified as first and corresponding-author institution (Ho, 2014). In a single-author article where authorship is unspecified, the single-author is coded as both first and corresponding author. When a publication included multiple corresponding authors, only the last corresponding author, institution, and country were considered in the analysis (Ho, 2019). In multi first-author publications, only first-author, affiliation, and country were considered.

All publications authored by researchers and institutions from England, Wales, Scotland, and Northern Ireland were grouped as originating from the United Kingdom (Chiu and Ho, 2005), and those published in Hong Kong before 1997 were merged with the articles generated in China (Fu et al., 2012).

#### **Data Analysis**

Trends on publication language, field productivity, and publication journals were examined using multiple bibliometric indicators. For publication language, total number of publications (TP) in terms of frequency count and percentage of articles in the dataset published in each language was reported. Publication trends were described accounting for total number of publications (TP), number of authors (AU), number of authors per publication (APP), number of references cited (NR), number of references cited per publication (NRP), total page count (PG), total page count per publication (PGP), number of journals in Web of Science category of educational psychology (NJ), and number of journals in Web of Science category of educational psychology per publication (NJP). Journal productivity was examined looking at the total number of publications (TP) published in each journal indexed in the Web of Science educational psychology category, number of

authors per article (APP), and journal impact factor in 2019 ( $IF_{2019}$ ) (Ho & Fu. 2016: Li & Ho. 2008).

Publication performance of countries and institutions on educational psychology research was analyzed using six bibliometric indicators: (1) total number of publications (TP), which reflects the total number of publications produced by a country or an institution in the discipline; (2) independent publications (IP), which accounts for the number of singlecountry or single-institution publications; (3) collaborative publications (CP), indicating the number of publications produced in collaboration with at least another country or institution; (4) first-author publications (FP), or records where a researcher from a given country or institution appears as first-author; (5) corresponding-author publications (RP), idem as to the previous indicator, but for corresponding-author; and (6) single-author publications (SP), reflecting records published by a single researcher (Chiu & Ho, 2005; Ho & Kahn, 2014; Ho et al., 2010). First authors and corresponding authors are typically considered as those who contributed the most in the development of the publication. At institutional level, the institution of the corresponding author could be considered the home base of the study and, therefore, the intellectual origin of the paper (Ho, 2012).

The major research themes addressed in the educational psychology literature and their evolution trends over the last 20 years was analyzed in two steps. First, the most frequently used terms in the articles titles, abstracts, author keywords, and KeyWords Plus were reported for the period 2000-2019 and across four 5-year sub-periods: (1) 2000-2004, (2) 2005-2009, (3) 2010-2014, (4) 2015-2019 (Zhang et al., 2010). Second, a "word cluster analysis" based on the distribution of these terms across publications was used following the procedures implemented by Mao et al. (2010) and Wang and Ho (2016). A word cluster analysis analyzes the distribution of words in article titles, abstracts, author keywords. and KeyWords Plus to evaluate research main focuses or hotspots and their trends in a topic or discipline. It consists of several steps. Initially, similar title words, author keywords, and KeyWord Plus are combined together as "word sources". Then, researchers use their specialized knowledge to distil "word clusters" that bring together semantically related "word sources." Thus, each "word cluster" is composed of several synonymic words or congeneric phrases (i.e., supporting words) and represent possible main focuses or hotspots in the discipline. Finally, by analyzing the number of publications containing these "word clusters", an outline of the research hotspots and their developmental trends can be obtained.

#### **Results and Discussion**

## **Publication Language**

A total of the 35,210 articles were published in the Web of Science category of educational psychology in SSCI from 2000 through 2019 in seven languages. English was the most popular language and comprises 90% of the total articles. Some other languages that were less used were as follows: Russian (4.3%), German (3.2%), Japanese (1.6%), and Spanish (1.2%). French and Portuguese appeared only in five and three articles, respectively. One article was classified as Japanese and English in the *Japanese Journal of Educational Psychology*. Two articles were classified as English and Estonian in *Child Development*. Articles published in English had a higher number of authors per article (M = 3.1) than non-English (M = 2.2).

#### **Publication Trends**

From 2000 through 2019, the annual number of articles, the number of authors per publication, and the number of references cited per publication in the Web of Science category of educational psychology increased slightly (Table 1). The number of articles increased from 1,216

in 2000 and 1,114 in 2001 to 2,577 in 2019, with almost the same in total page count per publication with an average article length of 15 pages from 2000 to 2004 and 16 pages after 2004. Average cited references fluctuated, showing a minimum of 39 in 2000 and a maximum of 59 in 2019, with an overall average cited references of 48. Average number of authors per article also exhibited some variation over the years, from a minimum of 2.4 authors per article in 2000 to a maximum of 3.5 in 2019; overall average was 2.9 authors per article.

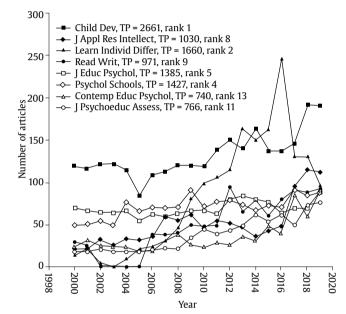
**Table 1.** Characteristics of Articles in the Web of Science Category of Educational Psychology (2000–2019)

Year	TP	AU	APP	NR	NRP	PG	PGP	NJ	NJP
2000	1,216	2,873	2.4	47,937	39	18,251	15	38	32
2001	1,114	2,857	2.6	46,919	42	18,333	16	38	29
2002	1,168	2,940	2.5	49,321	42	18,399	16	37	32
2003	1,192	3,040	2.6	49,739	42	18,860	16	36	33
2004	1,263	3,286	2.6	54,002	43	19,592	16	38	33
2005	1,232	3,158	2.6	52,934	43	19,425	16	38	32
2006	1,356	3,563	2.6	60,296	44	21,548	16	40	34
2007	1,503	4,094	2.7	68,086	45	24,707	16	38	40
2008	1,648	4,629	2.8	77,083	47	26,615	16	42	39
2009	1,736	5,058	2.9	78,946	45	26,089	15	44	39
2010	1,761	5,190	2.9	85,218	48	27,470	16	50	35
2011	1,854	5,433	2.9	93,310	50	29,450	16	51	36
2012	1,914	5,845	3.1	99,342	52	30,625	16	51	38
2013	2,110	6,632	3.1	108,947	52	32,851	16	53	40
2014	2,129	6,792	3.2	112,330	53	33,470	16	55	39
2015	2,109	6,989	3.3	110,249	52	32,935	16	57	37
2016	2,363	7,791	3.3	126,863	54	36,557	15	58	41
2017	2,397	8,090	3.4	131,178	55	36,489	15	59	41
2018	2,568	8,723	3.4	146,512	57	39,729	15	59	44
2019	2,577	9,139	3.5	151,662	59	41,192	16	60	43
Total	35,210	106,122		1,750,874		552,587		942	
Average			2.9		48		16		37

Note. TP = number of articles; AU = number of authors; APP (AU/TP) = number of authors (AU) per publication (TP); NR = number of references cited; NRP = number of references cited per publication (TP); PG = total page count; PGP = total page count per publication (TP); NJ = number of journals in Web of Science Category of educational psychology; NJP = number of journals in Web of Science Category of educational psychology per publication.

#### **Journal**

Top 20 journals in the Web of Science category of educational psychology, along with total number of publications (TP), number of authors per article (APP), as well as their impact factor in 2019 (IF<sub>2019</sub>) are listed in Table 2. *Child Development* stood out as core journal in the field publishing the highest number of publications, with 2,661 articles and 7.6% of the records in the dataset, followed by *Learning and Individual Differences, Vapors Psikhologii*, and *Psychology in Schools*, all with more than 4% of all journals articles each. The most influential journals in educational psychology (i.e., high impact factor) in 2019 were *Educational Psychology Review* (IF<sub>2019</sub> = 5.167), *Journal of Educational Psychology* (IF<sub>2019</sub> = 5.028), and *Child Development* (IF<sub>2019</sub> = 4.891).



**Figure 2.** Comparison of the Growth Trends of the Top Eight Productive Journals in 2019.

Table 2. Twenty Productive Journals in Web of Science Category of Educational Psychology

Journal	TP (%)	APP	Rank (IF <sub>2019</sub> )
Child Development	2,661 (7.6)	3.7	4.891 (3)
Learning and Individual Differences	1,660 (4.7)	3.2	1.916 (25)
Voprosy Psikhologii	1,512 (4.3)	1.7	0.304 (58)
Psychology in the Schools	1,427 (4.1)	3.2	1.134 (46)
Journal of Educational Psychology	1,385 (3.9)	3.4	5.028(2)
Educational and Psychological Measurement	1,112 (3.2)	2.5	1.941 (24)
Journal of Counseling Psychology	1,047 (3.0)	3.6	3.697 (5)
Journal of Applied Research in Intellectual Disabilities	1,030 (2.9)	3.7	1.909 (27)
Reading and Writing	971 (2.8)	3.3	1.445 (40)
Learning and Instruction	943 (2.7)	3.2	3.323(8)
Journal of Psychoeducational Assessment	766 (2.2)	3.3	1.256 (43)
Creativity Research Journal	750 (2.1)	2.5	1.289 (42)
Contemporary Educational Psychology	740 (2.1)	3.3	2.863 (12)
British Journal of Educational Psychology	730 (2.1)	3.0	2.506 (16)
Educational Psychology	727 (2.1)	2.7	1.586 (35)
School Psychology International	719 (2.0)	2.9	1.431 (41)
European Journal of Psychology of Education	675 (1.9)	2.9	.247 (45)
Journal of School Psychology	649 (1.8)	3.8	2.981 (10)
Early Education and Development	641 (1.8)	3.5	1.504 (38)
Instructional Science	620 (1.8)	2.8	1.734 (29)

Figure 2 shows the growth trends in the number of publications of the top eight productive journals in 2019. Three interesting trends are observable. First, *Child Development* appears as the most productive journal in educational psychology for most of the past 20 years. Second, *Learning and Individual Differences* increased the number of publications significantly, especially from 2010, reaching a peak in 2016 with 250 articles. However, in the last three years, the number of publications in this journal has decreased significantly. Third, the volume of publications in the other six top journals has gradually grown in the last 20 years at a similar pace.

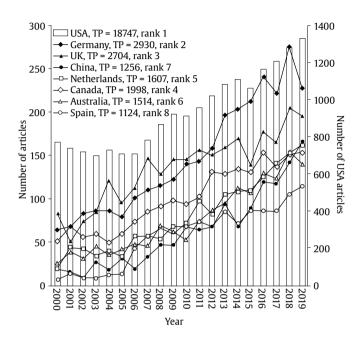
# **Countries Productivity**

There were 746 articles (2.1% of 35,210 articles) without authors' affiliations in the SSCI database. The 34,464 articles with author affiliations were generated in a total of 118 countries around the world. Among them, 29,098 (84%) were single country articles from 81 countries, and 5,366 (16%) were internationally collaborative articles from 114 countries.

Top 20 productive countries are listed in Table 3, along with six publication indicators (Ho & Kahn, 2014). Twelve European countries, five Asian countries, two American countries, and one Oceania country appear as the most productive countries in educational psychology research. The most productive African country was South Africa with 122 articles and ranking 28th. The USA appeared as the absolute leader in educational psychology research and ranked top in all six publication indicators with TP of 18,747 articles (54% of 34,464 articles), IP of 15,899 articles (55% of 29,098 country independent articles), CP of 2,848 articles (53% of 5,366 internationally collaborative articles), FP of 17,202 articles (50% of 34,464 first-author articles), RP of 17,213 articles (50% of 34,433 corresponding author articles), and SP of 2,617 articles (48% of 5,495 single-author articles). Germany and the United Kingdom follow in the ranking, both with nearly 3,000 publications each.

Positions in the rankings for the rest of the top 20 most productive countries seem to be relatively stable across all publication indicators. In other words, if a country ranks high for one indicator, it will perform

similarly high for other indicators. For example, Australia ranks sixth in the total number of publications (TP = 1,514), first-author (FP = 3.2%), corresponding-author articles (RP = 3.2%), and single-author publications (SP = 3.6%), fifth in internationally collaborative articles (CP = 13%), and seventh in single country publications (IP = 2.8%). The only notable inconsistencies in this pattern seem to be the cases of Russia and Japan. These two countries rank  $9^{th}$  and  $10^{th}$  in the number of total publications, respectively, but  $28^{th}$  and  $23^{rd}$  in internationally collaborative articles, suggesting that researchers in these countries tend to form research collaborations predominantly within national borders.



**Figure 3.** Comparison of the Growth Trends of the Top Eight Productive Countries in 2019.

Table 2	The Top 20	Moct	Productive	Countries
Table 3.	The lob 2	LIVIOSI	Productive	Committee

Country	TP	TPR (%)	IPR (%)	CPR (%)	FPR (%)	RPR (%)	SPR (%)
USA	18,747	1 (54)	1 (55)	1 (53)	1 (50)	1 (50)	1 (48)
Germany	2,930	2 (8.5)	2 (7.1)	4 (16)	2 (7.3)	2 (7.3)	5 (5.0)
UK	2,704	3 (7.8)	3 (5.7)	2 (20)	3 (5.9)	3 (6.0)	4 (5.4)
Canada	1,998	4 (5.8)	4 (3.6)	3 (18)	4 (4.2)	4 (4.3)	7 (3.2)
Netherlands	1,607	5 (4.7)	5 (3.5)	7 (11)	5 (3.8)	5 (3.8)	11 (1.4)
Australia	1,514	6 (4.4)	7 (2.8)	5 (13)	6 (3.2)	6 (3.2)	6 (3.6)
China	1,256	7 (3.6)	9 (2.1)	6 (12)	8 (2.7)	8 (2.7)	8 (3.0)
Spain	1,124	8 (3.3)	8 (2.7)	8 (6.1)	7 (2.8)	7 (2.8)	10 (1.7)
Russia	904	9 (2.6)	6 (2.9)	28 (1.4)	9 (2.5)	9 (2.4)	2 (8.3)
Japan	663	10 (1.9)	10 (1.9)	23 (1.8)	10 (1.7)	10 (1.7)	3 (5.6)
Israel	639	11 (1.9)	11 (1.6)	15 (3.4)	11 (1.6)	11 (1.6)	9 (2.1)
Belgium	503	12 (1.5)	12 (1.0)	11 (4.1)	12 (1.1)	12 (1.1)	26 (0.31)
Finland	494	13 (1.4)	14 (1.0)	12 (4)	14 (1.1)	13 (1.1)	21 (0.47)
Italy	483	14 (1.4)	13 (1.0)	14 (3.8)	13 (1.1)	14 (1.1)	21 (0.47)
France	461	15 (1.3)	15 (0.88)	13 (3.8)	15 (1.0)	15 (1.0)	20 (0.51)
Switzerland	425	16 (1.2)	19 (0.60)	9 (4.7)	17 (0.83)	17 (0.83)	17 (0.66)
South Korea	381	17 (1.1)	20 (0.46)	10 (4.6)	19 (0.75)	19 (0.76)	14 (0.91)
Taiwan	380	18 (1.1)	16 (0.75)	17 (3.0)	16 (0.85)	16 (0.86)	12 (1.3)
Norway	377	19 (1.1)	17 (0.67)	15 (3.4)	18 (0.81)	18 (0.82)	16 (0.78)
Sweden	333	20 (1.0)	18 (0.63)	18 (2.8)	20 (0.68)	20 (0.67)	13 (1.0)

Note. TP = total number of articles; TPR (%) = rank of total number of articles and percentage; IPR (%) = rank of single country articles and percentage in all single country articles; CPR (%) = rank of internationally collaborative articles and percentage in all internationally collaborative articles; FPR (%) = rank of first-author articles and percentage in all corresponding-author articles; SPR (%) = rank of single-author articles and percentage in all single-author articles.

**Table 4.** The top 20 Most Productive Institutes

Institute	TP	TPR (%)	IPR (%)	CPR (%)	FPR (%)	RPR (%)	SPR (%)
University of Maryland, USA	580	1 (1.7)	1 (1.2)	3 (2.1)	1 (1.0)	1 (1.0)	4 (1.0)
University of Illinois, USA	558	2 (1.6)	7 (0.82)	1 (2.3)	3 (0.83)	3 (0.82)	15 (0.60)
University of Minnesota, USA	528	3 (1.5)	9 (0.75)	2 (2.2)	7 (0.75)	7 (0.71)	24 (0.47)
Arizona State University, USA	514	4 (1.5)	5 (0.87)	4 (2.0)	6 (0.75)	6 (0.77)	19 (0.55)
University of Wisconsin, USA	513	5 (1.5)	2 (1.0)	6 (1.9)	2 (0.87)	2 (0.86)	3 (1.2)
Pennsylvania State University, USA	502	6 (1.5)	6 (0.85)	5 (2.0)	4 (0.80)	5 (0.79)	19 (0.55)
University of N Carolina, USA	476	7 (1.4)	10 (0.74)	7 (1.9)	9 (0.67)	9 (0.66)	10 (0.69)
University of Missouri, USA	469	8 (1.4)	3 (0.91)	8 (1.7)	5 (0.80)	4 (0.80)	11 (0.67)
Vanderbilt University, USA	433	9 (1.3)	12 (0.71)	11 (1.7)	8 (0.70)	8 (0.68)	39 (0.35)
University of Virginia, USA	432	10 (1.3)	13 (0.69)	10 (1.7)	10 (0.63)	10 (0.62)	31 (0.42)
University of Michigan, USA	405	11 (1.2)	25 (0.50)	8 (1.7)	16 (0.53)	15 (0.53)	14 (0.64)
Florida State University, USA	386	12 (1.1)	14 (0.62)	14 (1.5)	13 (0.54)	12 (0.54)	22 (0.51)
University of Connecticut, USA	373	13 (1.1)	22 (0.52)	13 (1.6)	11 (0.57)	11 (0.57)	41 (0.33)
University of Washington, USA	344	14 (1.0)	14 (0.62)	20 (1.3)	13 (0.54)	12 (0.54)	11 (0.67)
University of Georgia, USA	338	15 (1.0)	18 (0.58)	19 (1.3)	15 (0.54)	16 (0.53)	15 (0.60)
Harvard University, USA	328	16 (1.0)	109 (0.22)	12 (1.6)	59 (0.29)	60 (0.28)	86 (0.20)
University of Florida, USA	327	17 (0.95)	30 (0.48)	17 (1.3)	18 (0.50)	18 (0.50)	86 (0.20)
University of Utrecht, Netherlands	327	17 (0.95)	47 (0.39)	15 (1.4)	23 (0.47)	23 (0.46)	209 (0.091)
University of Texas Austin, USA	324	19 (0.94)	31 (0.46)	17 (1.3)	24 (0.45)	24 (0.44)	37 (0.36)
University of California Los Angeles, USA	323	20 (0.94)	50 (0.38)	16 (1.4)	26 (0.44)	27 (0.42)	24 (0.47)

Note. TP = total number of articles; TPR (%) = rank of total number of articles and percentage; SPR (%): rank of single institute articles and percentage in all single institute articles; CPR (%) = rank of inter-institutionally collaborative articles; FPR (%) = rank of first-author articles and percentage in all first-author articles; RPR (%) = rank of single-author articles and percentage in all single-author articles; SPR (%) = rank of single-author articles and percentage in all single-author articles.

**Table 5.** Top 30 Most Used Words in Article Title

Words in title	TP	92-19 R (%)	92-98 R (%)	99-05 R (%)	06-12 R (%)	13-19 R (%)
Children	4,267	1 (12)	1 (13)	1 (13)	1 (12)	3 (11)
Students	4,044	2 (11)	2 (10)	2 (11)	2 (11)	1 (13)
School	3,582	3 (10)	3 (10)	3 (9.0)	3 (10)	2 (11)
Learning	3,148	4 (8.9)	4 (8.3)	4 (8.6)	4 (9.5)	4 (9.1)
Reading	2,515	5 (7.1)	6 (5.6)	5 (7.5)	5 (7.6)	5 (7.2)
Development	2,029	6 (5.8)	5 (6.6)	6 (5.9)	6 (5.9)	8 (5.2)
Academic	1,685	7 (4.8)	11 (3.1)	9 (3.7)	7 (5.3)	6 (5.9)
Achievement	1,614	8 (4.6)	13 (3.1)	8 (3.9)	8 (4.8)	7 (5.5)
Social	1,577	9 (4.5)	7 (4.6)	7 (4.2)	9 (4.2)	9 (4.9)
Teachers	1,391	10 (4.0)	14 (3.0)	10 (3.7)	11 (3.8)	10 (4.7)
Role	1,381	11 (3.9)	16 (2.9)	11 (3.5)	10 (4.0)	11 (4.6)
Education	1,226	12 (3.5)	11 (3.1)	14 (3.2)	12 (3.8)	12 (3.6)
Cognitive	1,129	13 (3.2)	9 (3.2)	12 (3.3)	15 (3.4)	19 (3.0)
Skills	1,124	14 (3.2)	21 (2.5)	17 (2.8)	13 (3.7)	15 (3.3)
Behavior	1,063	15 (3.0)	8 (3.3)	12 (3.3)	20 (2.8)	23 (2.9)
Adolescents	1,048	16 (3.0)	19 (2.6)	16 (2.9)	19 (2.9)	17 (3.2)
Assessment	1,044	17 (3.0)	18 (2.8)	15 (3.0)	18 (3.0)	18 (3.0)
Student	1,036	18 (2.9)	33 (1.9)	24 (2.4)	16 (3.2)	13 (3.6)
Language	1,017	19 (2.9)	43 (1.7)	25 (2.4)	14 (3.5)	16 (3.3)
Model	995	20 (2.8)	21 (2.5)	20 (2.7)	17 (3.0)	20 (2.9)
Teacher	952	21 (2.7)	40 (1.8)	31 (2.2)	22 (2.7)	14 (3.5)
Intervention	920	22 (2.6)	35 (1.9)	20 (2.7)	23 (2.7)	22 (2.9)
Classroom	891	23 (2.5)	30 (2.0)	18 (2.8)	26 (2.4)	26 (2.7)
Emotional	883	24 (2.5)	20 (2.5)	27 (2.4)	31 (2.3)	25 (2.8)
Knowledge	866	25 (2.5)	25 (2.3)	27 (2.4)	25 (2.6)	31 (2.4)
Disabilities	850	26 (2.4)	23 (2.4)	19 (2.7)	36 (2.0)	29 (2.6)
Motivation	847	27 (2.4)	49 (1.7)	30 (2.2)	21 (2.8)	28 (2.6)
Test	840	28 (2.4)	16 (2.9)	29 (2.3)	29 (2.3)	33 (2.3)
Comprehension	831	29 (2.4)	75 (1.3)	38 (2.0)	23 (2.7)	21 (2.9)
Psychology	827	30 (2.3)	10 (3.1)	22 (2.5)	30 (2.3)	51 (1.9)

Note. TP = total number of articles; R = rank.

Figure 3 shows the growth trends in the number of publications of the top eight productive countries with 100 articles or more in 2019. The results show that, in general, all countries have progres-

sively increased the number of annual publications in educational psychology as we approach the present. The most notable growths are in Germany, which has managed to remain since 2012 as the

Table 6. Top 30 Most Used Author Keywords

Author keywords	TP	92-19 R (%)	92-98 R (%)	99-05 R (%)	06-12 R (%)	13-19 R (%)
Motivation	731	1 (3.5)	1 (3.1)	1 (3.7)	1 (3.6)	1 (3.3)
Academic achievement	476	2 (2.3)	7 (1.8)	6 (1.7)	2 (2.7)	3 (2.3)
Assessment	441	3 (2.1)	9 (1.6)	5 (1.9)	4 (2.0)	2 (2.3)
Reading	431	4 (2.0)	2 (2.3)	2 (2.2)	3 (2.2)	6 (1.8)
Reading comprehension	402	5 (1.9)	25 (1.2)	6 (1.7)	6 (1.8)	4 (2.2)
Self-efficacy	376	6 (1.8)	12 (1.5)	11 (1.4)	5 (1.9)	5 (1.8)
Intellectual disability	336	7 (1.6)	14 (1.5)	4 (2.0)	20 (1.2)	8 (1.7)
Adolescence	327	8 (1.5)	9 (1.6)	11 (1.4)	7 (1.6)	11 (1.5)
Adolescents	318	9 (1.5)	35 (1.0)	8 (1.5)	19 (1.2)	7 (1.8)
Bullying	307	10 (1.5)	62 (0.7)	40 (0.85)	8 (1.6)	8 (1.7)
Achievement	305	11 (1.4)	8 (1.7)	9 (1.5)	16 (1.3)	13 (1.5)
Dyslexia	300	12 (1.4)	3 (2.2)	3 (2.0)	10 (1.4)	26 (1.1)
Mathematics	297	13 (1.4)	43 (0.84)	16 (1.3)	15 (1.3)	10 (1.6)
Gender	287	14 (1.4)	23 (1.3)	26 (1.0)	10 (1.4)	12 (1.5)
Validity	285	15 (1.3)	12 (1.5)	13 (1.4)	23 (1.1)	14 (1.5)
Self-regulated learning	281	16 (1.3)	29 (1.1)	14 (1.4)	9 (1.4)	20 (1.3)
Self-regulation	261	17 (1.2)	14 (1.5)	10 (1.5)	28 (1.0)	21 (1.2)
Children	256	18 (1.2)	22 (1.3)	14 (1.4)	13 (1.3)	29 (1.0)
Higher education	253	19 (1.2)	43 (0.84)	38 (0.87)	21 (1.2)	15 (1.4)
Metacognition	248	20 (1.2)	14 (1.5)	22 (1.2)	13 (1.3)	30 (1.0)
Creativity	246	21 (1.2)	130 (0.35)	43 (0.8)	18 (1.2)	16 (1.4)
Writing	244	22 (1.2)	75 (0.56)	29 (1.0)	26 (1.1)	17 (1.4)
Working memory	243	23 (1.1)	43 (0.84)	19 (1.3)	10 (1.4)	32 (1.0)
Intervention	238	24 (1.1)	110 (0.42)	29 (1.0)	28 (1.0)	18 (1.4)
Learning	238	24 (1.1)	4 (2.2)	28 (1.0)	22 (1.1)	30 (1.0)
Intelligence	236	26 (1.1)	5 (2.0)	17 (1.3)	30 (1.0)	37 (0.94)
Reliability	226	27 (1.1)	25 (1.2)	20 (1.2)	31 (1.0)	28 (1.0)
Academic performance	216	28 (1.0)	165 (0.28)	52 (0.65)	17 (1.3)	24 (1.1)
Personality	210	29 (1.0)	75 (0.56)	17 (1.3)	37 (0.90)	32 (1.0)
Self-concept	207	30 (1.0)	14 (1.5)	26 (1.0)	40 (0.87)	36 (1.0)

Note. TP = total number of articles; R = rank.

most productive country in the field, after the United States, and China, whose productivity has grown steadily in the last five years and currently ranks as the fourth most productive country in 2019.

# **Institutions Productivity**

A total of 15,722 articles (46% of 34,464 articles with information about affiliation) were intra-institutional articles (SP) and 18,742 (54%) were inter-institutionally collaborative articles (CP). Table 4 shows the 20 most productive institutions in educational psychology research over the last 20 years. The University of Maryland in USA ranked top in the five publication indicators with TP of 580 articles (1.7% of 34,464 articles), with IP of 185 articles (1.2% of 15,722 institute independent articles), CP of 429 articles (1.3% of 18,742 inter-institutional collaborative articles), FP of 348 articles (1.0% of 34,464 first-author articles), and RP of 351 articles (1.0% of 34,881 corresponding author articles). The University of Utrecht in the Netherlands published 327 articles (rank 17th) and was the only one not located in the USA.

As with countries, there is a correlation between the ranking of institutions across all publication indicators – except for single-institute articles ranking, which does not seem to follow the same trends. However, Harvard University stands out as an outlier in the distribution of published articles. While it ranks 16<sup>th</sup> in terms of the total number of publications in educational psychology, it occupies much lower positions for internationally collaborative (109<sup>th</sup>), first-authored (59<sup>th</sup>), and corresponding-authored articles rankings (60<sup>th</sup>). Also, the University of Utrecht in the Netherlands occupies

a noticeably low position in the publication of intra-institution articles, which could partially explain its high position in the total publication ranking.

## **Research Focuses and Their Trends**

Ho's group proposed distributions of article titles (Li et al., 2009), abstract (Zhang et al., 2010), author keywords (Xie et al., 2008), and KeyWords Plus (Xie et al., 2008) in different periods to understand focuses in a research topic. Data were separated into 4 five-year periods to analyze the roughly variations of trends (Xie et al., 2008).

**Article titles.** Table 5 shows the 30 most frequently used words in the titles for the period 2000-2019, as well as in four time periods within the timespan. "Children" (12% of 33,210 articles), "students" (11%), and "schools" (10%) were the most frequently used title words in the last two decades. Other frequently used title words included "learning" (8.9%), "reading" (7.1%), and "development" (5.8%), all with more than 2,000 appearances in the dataset. Five words demonstrated a notable increase from 2000-2004 to 2015-2019: "student", showing a rise of 20 positions in the ranking for this period ( $\uparrow$ 20 positions), "motivation" ( $\uparrow$ 21), "teacher" ( $\uparrow$ 26), "language" ( $\uparrow$ 27), and "comprehension" ( $\uparrow$ 54). Three words experienced considerable decreases in their appearance in article titles: "cognitive", which declined 10 positions in the ranking from 2000-2004 to 2015-2019 ( $\downarrow$ 10), "behavior" ( $\downarrow$ 15), and "psychology" ( $\downarrow$ 51).

**Article abstracts.** The analysis of frequency shows that "students" (30% of 34,671 articles with abstract), "research" (31%), "school" (27%), and "children" (27%) are the most frequently occurring words

Table 7. Top 30 Most Used KeyWords Plus

KeyWords Plus	TP	92-19 R (%)	92-98 R (%)	99-05 R (%)	06-12 R (%)	13-19 R (%)
Children	4,204	1 (13)	1 (14)	1 (14)	1 (13)	1 (12)
Students	3,326	2 (11)	2 (8.8)	2 (10)	2 (11)	2 (12)
Performance	2,913	3 (9.2)	3 (7.5)	3 (9.0)	3 (10)	4 (10)
Achievement	2,629	4 (8.3)	5 (5.6)	4 (7.5)	4 (8.6)	3 (10)
Model	1,998	5 (6.3)	7 (4.8)	7 (5.9)	5 (6.7)	5 (6.9)
Knowledge	1,899	6 (6.0)	6 (5.2)	6 (6.0)	6 (6.3)	7 (6.2)
Behavior	1,759	7 (5.6)	4 (6.9)	5 (6.0)	8 (5.0)	10 (5.2)
Motivation	1,673	8 (5.3)	16 (3.2)	8 (4.9)	7 (5.2)	6 (6.6)
School	1,557	9 (4.9)	8 (4.4)	9 (4.8)	10 (4.9)	9 (5.3)
Adolescents	1,469	10 (4.7)	9 (3.8)	12 (3.8)	11 (4.8)	8 (5.4)
Skills	1,404	11 (4.4)	20 (2.7)	11 (3.8)	9 (4.9)	11 (5.2)
Perceptions	1,310	12 (4.2)	15 (3.3)	10 (3.9)	12 (4.5)	14 (4.4)
Individual-differences	1,281	13 (4.1)	14 (3.3)	12 (3.8)	13 (4.3)	15 (4.3)
Instruction	1,155	14 (3.7)	16 (3.2)	15 (3.7)	15 (3.9)	22 (3.6)
Classroom	1,147	15 (3.6)	19 (3.0)	17 (3.6)	16 (3.8)	17 (3.8)
Education	1,143	16 (3.6)	24 (2.5)	26 (2.5)	19 (3.6)	12 (4.8)
Acquisition	1,111	17 (3.5)	11 (3.6)	14 (3.8)	17 (3.7)	28 (3.2)
Comprehension	1,096	18 (3.5)	18 (3.1)	20 (3.0)	18 (3.7)	20 (3.7)
Validity	1,093	19 (3.5)	10 (3.7)	16 (3.7)	23 (3.2)	25 (3.4)
Strategies	1,030	20 (3.3)	12 (3.6)	19 (3.2)	20 (3.6)	32 (3.0)
Language	1,017	21 (3.2)	36 (1.8)	21 (2.7)	14 (4.0)	24 (3.5)
Ability	992	22 (3.1)	21 (2.6)	18 (3.5)	22 (3.3)	30 (3.1)
Impact	928	23 (2.9)	56 (1.5)	39 (2.1)	26 (2.9)	16 (4.1)
Metaanalysis	915	24 (2.9)	71 (1.3)	54 (1.6)	27 (2.8)	13 (4.5)
Intervention	913	25 (2.9)	46 (1.7)	23 (2.7)	28 (2.7)	21 (3.6)
Working-memory	908	26 (2.9)	70 (1.3)	43 (1.9)	21 (3.4)	19 (3.8)
Beliefs	899	27 (2.8)	22 (2.5)	24 (2.6)	24 (3.1)	33 (3.0)
Predictors	897	28 (2.8)	45 (1.8)	38 (2.1)	25 (3.0)	23 (3.6)
Outcomes	830	29 (2.6)	38 (1.8)	36 (2.1)	30 (2.7)	26 (3.3)
Mathematics	791	30 (2.5)	58 (1.4)	34 (2.2)	34 (2.4)	27 (3.2)

Note. TP = total number of articles; R = rank.

in the abstracts of the articles published on educational psychology for the timespan considered in this study. No extraordinary changes in rankings are appreciated as we move to the present. Still, a positive increase in usage over time can be observed for "levels", which moved up 10 positions in the ranking from 2000-2004 to 2015-2019 ( $\uparrow$ 10 positions), "skills" ( $\uparrow$ 11), "achievement" ( $\uparrow$ 13), "positive" ( $\uparrow$ 15), and "student" ( $\uparrow$ 25) terms. Conversely, four terms tend to appear less frequently as we approach the present: "group" ( $\downarrow$ 9), "cognitive" ( $\downarrow$ 9), "groups" ( $\downarrow$ 12), and "measures" ( $\downarrow$ 16). The results of analysis words in article abstracts showed that high frequently used words were general terms. The bibliometric results offered less significant information for finding research focuses.

**Author keywords.** Table 6 presents the frequency count of top 30 author keywords used in the articles included in the dataset. The results indicate that "motivation" is the most frequently used author keyword by authors for the whole period, which appeared in 3.5% of the 21,142 articles with author keywords, followed by "academic achievement" (2.3%), "assessment" (2.1%), "reading" (2.0%), and "reading comprehension" (1.9%). The following author keywords demonstrated a striking increase in appearance over time: "intervention", which increased 92 positions in the ranking from 2000-2004 to 2015-2019 ( $\uparrow$ 92 positions), "creativity" ( $\uparrow$ 114), and "academic performance" ( $\uparrow$ 141). Other notable increases in the ranking were observed for "bullying" ( $\uparrow$ 54) and "writing" ( $\uparrow$ 58) terms. However, "dyslexia" ( $\downarrow$ 23), "learning" ( $\downarrow$ 26), and "intelligence" ( $\downarrow$ 32) were author keywords that showed the most pronounced decreases in ranking positions through time.

**KeyWords Plus.** KeyWords Plus appearing in the articles were calculated and ranked by the total 20-year period and the four subperiods. The results for the top 30 KeyWords Plus are presented in

Table 7. "Children" (13% of 31,555 articles with KeyWords Plus), "students" (11%), "performance" (9.2%), and "achievement" (8.3%) terms occupy top positions in the ranking. Terms that have achieved higher positions in the ranking of most frequently used KeyWords Plus over time include "predictors" ( $\uparrow$ 22 positions), "intervention" ( $\uparrow$ 25), "mathematics" ( $\uparrow$ 31), and "working memory" ( $\uparrow$ 51). On the other hand, there were three terms that have slightly gone down in the rankings over the last 20 year-period: "instruction" ( $\downarrow$ 8), "acquisition" ( $\downarrow$ 11), and "strategies" ( $\downarrow$ 12).

**Evolution of main themes.** A "word cluster analysis" was employed to analyze the evolution of the main themes in the research literature on educational psychology (Mao et al., 2010; Wang & Ho, 2016). Based on this procedure, we identified 16 research themes addressed in the literature over the last 20 years, organized in five broad research areas: (1) students – student engagement and motivation, reading and language development, individual variations, cognition, and affection and emotion; (2) developmental stages – children, adolescents, and adults; (3) teaching and teacher education, learning and education, assessment and testing, and STEM education; (4) educational contexts – socio-cultural diversity, family contexts, and learning environments; and (5) research and measurement, which was considered a theme on its own. A list of the supporting words for each research theme is provided in the Appendix.

Figure 4 shows the publication trends for main research themes identified in educational psychology grouped in the five broad areas: students (Figure 4A), developmental stages (Figure 4B), teaching, learning, and education (Figure 4C), educational contexts (Figure 4D), and research and measurement (Figure 4E). Overall, the findings show that research interest in all the themes has slightly increased from 2010 to 2019, which is probably due to an increase in the

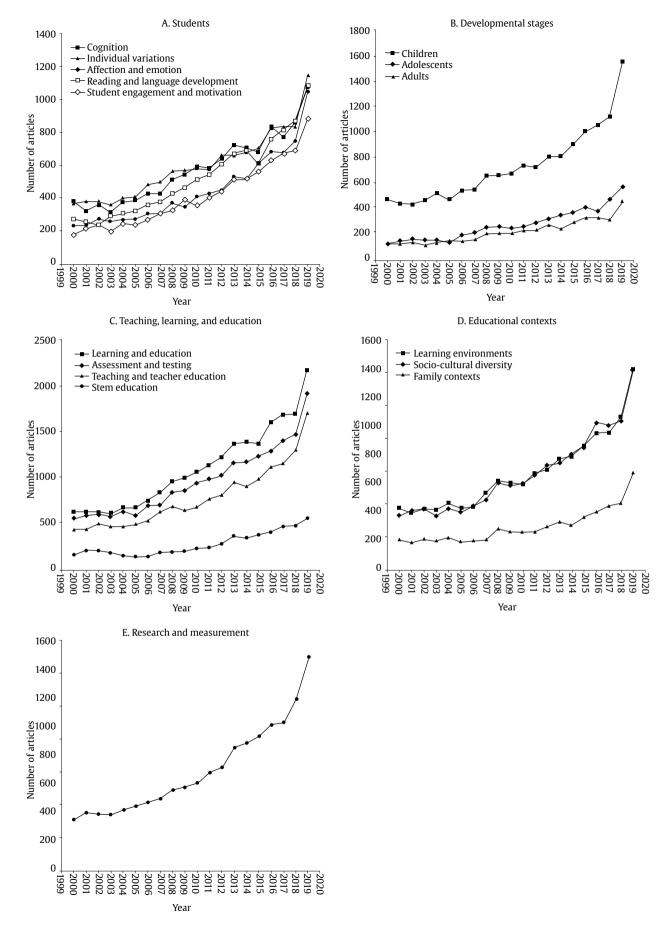


Figure 4. Evolutionary Trends of the Main Research Themes in Educational Psychology (2000-2019).

number of publications in the discipline in the last 20 years rather than a recent focus on these themes. Moreover, the fact that there are no exponential increases in the growth of any of the themes is reasonable considering that all these topics have been part of the research agenda of educational psychology researchers for quite a long time (Craighead & Nemeroff, 2000; McInerney, 2005; Pressley & Roehrig, 2003; Reynolds & Miller, 2012).

Still, a detailed analysis of the trends in each area reveals interesting insights about the most recent developments on research interests in educational psychology over the last two decades. First, the number of publications addressing topics related to students (i.e., cognition, individual variations, affection and emotion, reading and language development, and student engagement and motivation) has grown in parallel, with no particular theme dominating research on this broad area. Second, educational psychology research on children is more prevalent and has grown at a faster speed than research examining learners at other developmental stages (i.e., adolescence and adulthood) over the last 20 years. Third, publications on learning and education. assessment and testing, and teacher and teacher education have grown following similar patterns, although research on the first two topics has received more attention than the later topic through the whole period considered. Educational psychology research on STEM education is scarce and has increased little in the past 20 years. Fourth, in terms of research addressing educational contexts, it is clear that educational psychologists have paid more attention to the influence of learning environments (school and classroom contexts) and socio-cultural contexts (culture, race, and gender) in learning and education compared to the role played by family contexts. Fifth, publications related to research and measurement in educational psychology scholarship have received increased attention over the last 20 years. Thus, in the year 2000 only 360 publications were categorized as falling under this area, and by the year 2019 the number of publications reached 1,477.

#### Conclusion

This bibliometric review provides a comprehensive overview of the development and structure of educational psychology research from 2000 to 2019. Based on our analysis, research on educational psychology has increased slightly in the last 20 years and most of the publications in the discipline are published in the English language. The United States is the absolute leader in educational psychology research and accounts for more than 50% of the total number of publications. The University of Maryland stands out as the most productive institution in the discipline. Four journals account for approximately 20% of the publications in educational psychology: Child Development, Learning and Individual Differences, Voprosy Psikhologii, and Psychology in the Schools. However, the most influential journals in the discipline are Educational Psychology Review, Journal of Educational Psychology, and Child Development. Research trends as shown by the analysis of words in titles, author keywords, and KeyWords Plus elucidated that recent research on educational psychology has predominantly addressed 16 research themes, organized in five broad areas: (1) students - student engagement and motivation, reading and language development, individual variations, cognition, and affection and emotion; (2) developmental stages - children, adolescents, and adults; (3) teaching and teacher education, learning and education, assessment and testing, and STEM education; (4) educational contexts - sociocultural diversity, family contexts, and learning environments; and (5) research and measurement. Most of these themes were popular at the beginning of the century and had developed at a similar speed, although research on child-age students, teaching and teacher education, learning and education, assessment and testing, sociocultural diversity, learning environments, and measurement have captured the greatest attention.

One of the limitations of this review is that all publications considered are indexed in the Web of Science database. Despite being the most popular dataset for bibliometric research, Web of Science is biased against studies in social sciences and humanities and not published in the English language (Mongeon & Paul-Hus, 2016). Future studies may replicate our results in other multidisciplinary databases (i.e., Scopus) or specialized in psychological research (i.e., PsycInfo). Moreover, other researchers can cover in future reviews relevant research not published in journals indexed under the educational psychology category in the Web of Science database, which was not included in our study. This study offers a review of the most recent developments of educational psychology research, mainly through the analysis of journal articles in educational psychology journals. Other scholars could analyze developmental trends by looking at other documents that also contribute to advancing knowledge of educational psychology, such as book chapters and conference proceedings. Nevertheless, we believe that our study offers a novel and comprehensive picture of recent developments of educational psychology research and provides useful information for researchers to understand the evolution of the discipline.

#### **Conflict of Interest**

The authors of this article declare no conflict of interest.

#### References

Alexander, P. A. (2018). Past as prologue: Educational psychology's legacy and progeny. *Journal of Educational Psychology*, 110(2), 147-162. https://doi.org/10.1037/edu0000200

Alexander, P. A., Murphy, P. K., & Greene, J. A. (2012). Projecting educational psychology's future from its past and present: A trend analysis. In K. R. Harris, S. Graham, & T. Urdan. (Eds.), Educational psychology handbook, Vol 1: Theories, constructs, and critical issues (pp. 3-32). American Psychological Association.

Allik, J. (2013). Personality psychology in the first decade of the new millennium: A bibliometric portrait. European Journal of Personality, 27(1), 5-14. https://doi.org/10.1002/per.1843

Andres, A. (2009). Measuring academic research: How to undertake a

bibliometric study, 1ed. Chandos Publishing.

Begeny, J. C., Levy, R. A., Hida, R., Norwalk, K., Field, S., Suzuki, H.,
Soriano-Ferrer, M., Scheunemann, A., Guerrant, M., Clinton, A., & Burneo, C. A. (2018). Geographically representative scholarship and internationalization in school and educational psychology: A bibliometric analysis of eight journals from 2002-2016. Journal of School Psychology, 70, 44-63. https://doi.org/10.1016/j.jsp.2018.07.001

Begeny, J. C., Wang, J. Y., Hida, R. M., Oluokun, H. O., & Jones, R. A. (2019). A global examination of peer-reviewed, scholarly journal outlets devoted to school and educational psychology. School Psychology International, 40(6), 547-580. https://doi.org/10.1177/014303431988147

Berliner, D. C. (2006). Educational psychology: Searching for essence throughout a century of influence. In P. A. Alexander & P. H. Winne, Handbook of educational psychology (pp. 3-27). Routledge.

Bredo, E. (2016). Philosophical perspectives on mind, nature, and educational psychology. In L. Corno & E. M. Anderman, *Handbook of* educational psychology (3rd edition) (pp. 17-29). Routledge.

Carper, R. M., & Williams, R. L. (2004). Article publications, journal outlets, and article themes for current faculty in APA-Accredited school psychology programs: 1995-1999. School Psychology Quarterly, 19(2), 141 -165. https://doi.org/10.1521/scpq.19.2.141.33312 Chiu, W. T., & Ho, Y. S. (2005), Bibliometric analysis of homeopathy research

during the period of 1991 to 2003. Scientometrics, 63(1), 3-23. https:// doi.org/10.1007/s11192-005-0201-

Clarivate Analytics (2020). Web of science platform: Web of science: Summary of coverage. August 1, Retrieved from https://clarivate. libguides.com/webofscienceplatform/coverage

Craighead, W. E., & Nemeroff, C. B. (Eds.). (2000). The Corsini encyclopedia of psychology and behavioral science (Vol. 4). Wiley.

Fedorov, A. A. (2019), Bibliometric analysis of publications on postnonclassical psychology in RSCI. Voprosy Psikhologii, 4, 135-145.

Fierro, C., Ostrovsky, A. E., & Di Doménico, M. C. (2018). Current state of history of psychology teaching and education in Argentina: An empirical bibliometric investigation. Teaching of Psychology, 45(2), 132-145. https://doi.org/10.1177/0098628318762874

- Fu, H. Z., Wang, M. H., & Ho, Y. S. (2012), The most frequently cited adsorption research articles in the Science Citation Index (expanded). *Journal of Colloid and Interface Science*, 379(1), 148-156. https://doi. org/10.1016/j.jcis.2012.04.051
- Fuentes Cabrera, A. F., Guerrero, A. J. M., Sánchez, J. S. P., & Rodríguez-García, A. M. (2019). Bullying among teens: Are ethnicity and race risk factors for victimization? A bibliometric research. *Education Sciences*, 9(3), 220. https://doi.org/10.3390/educsci9030220
- Glover, J. A., & Ronning, R. R (1987). Introduction. In. J. A. Glover & R. R. Ronning, Historical foundations of educational psychology (pp. 3-16). Springer.
- Harris, K. R. (2018). Educational psychology: A future retrospective. Journal of Educational Psychology, 110(2), 163-173. https://doi.org/10.1037/ edu0000267
- Haslam, N., & Kashima, Y. (2010). The rise and rise of social psychology in Asia: A bibliometric analysis. *Asian Journal of Social Psychology, 13*(3), 202-207. https://doi.org/10.1111/j.1467-839X.2010.01320.x
- Hernández-Torrano, D., & Ibrayeva, L. (2020). Creativity and education: A bibliometric review of the literature (1975-2019). *Thinking Skills and Creativity, 35,* 1-17. https://doi.org/10.1016/j.tsc.2019.100625
- Ho, Y. S. (2012). Top-cited articles in chemical engineering in Science Citation Index Expanded: A bibliometric analysis. *Chinese Journal of Chemical Engineering*, 20(3), 478-488. https://doi.org/10.1016/S1004-9541(11)60209-7
- Ho, Y. S. (2014). A bibliometric analysis of highly cited articles in materials science. *Current Science*, 107(9), 1565-1572.
- Ho, Y. S. (2019). Bibliometric analysis of the Journal of Orthopaedic Research from 1991 to 2018. *Orthopedic Research Online Journal*, *6*(2), 574-584. https://doi.org/10.31031/OPROJ.2019.06.000632
- Ho, Y. S., & Fu, H. Z. (2016). Mapping of metal-organic frameworks publications: A bibliometric analysis. *Inorganic Chemistry Communications*, 73, 174-182. https://doi.org/10.1016/j.inoche.2016.10.023 Ho, Y. S., & Hartley, J. (2016). Classic articles in psychology in the Science
- Ho, Y. S., & Hartley, J. (2016). Classic articles in psychology in the Science Citation Index Expanded: A bibliometric analysis. *British Journal of Psychology*, 107(4), 768-780. https://doi.org/10.1111/bjop.12163
- Ho, Y. S., & Kahn, M. (2014). A bibliometric study of highly cited reviews in the Science Citation Index Expanded™. *Journal of the Association for Information Science and Technology, 65*(2), 372-385. https://doi.org/10.1002/asi.22974
- Ho, Y. S., Satoh, H., & Lin, S. Y. (2010). Japanese lung cancer research trends and performance in Science Citation Index. *Internal Medicine*, 49(20), 2219-2228. https://doi.org/10.2169/internalmedicine.49.3687
- Hulac, D., Johnson, N., Ushijima, S., & Schneider, M. (2016). Publication outlets for school psychology faculty: 2010 to 2015. Psychology in the Schools, 53(10), 1085-1093. https://doi.org/10.1002/pits.21977
- Schools, 53(10), 1085-1093. https://doi.org/10.1002/pits.21977
  Hung, J. L. (2012). Trends of e-learning research from 2000 to 2008: Use of text mining and bibliometrics. British Journal of Educational Technology, 43(1), 5-16. https://doi.org/10.1111/j.1467-8535.2010.01144.x
- Íñiguez-Rueda, L., Martínez-Martínez, L. M., Muñoz-Justicia, J. M., Penaranda-Colera, M. C., Sahagún-Padilla, M. A., & Alvarado, J. G. (2008). The mapping of Spanish social psychology through its conferences: A bibliometric perspective. The Spanish Journal of Psychology, 11(1), 137. https://doi.org/10.1017/S1138741600004194
- Ivanović, L., & Ho, Y.S. (2019). Highly cited articles in the education and educational research category in the Social Science Citation Index: A bibliometric analysis. *Educational Review*, 71(3), 277-286. https://doi.org/10.1080/00131911.2017.1415297
- Jennings, R.L., Ehrhardt, K., & Poling, A. (2008), Abibliometricanalysis of School Psychology International 1995-2007. School Psychology International, 29(5), 515-528. https://doi.org/10.1177/0143034308099199
- Keathley-Herring, H., van Aken, E., Gonzalez-Aleu, F., Deschamps, F., Letens, G., & Cardenas Orlandini, P. (2016). Assessing the maturity of a research area: Bibliometric review and proposed framework. *Scientometrics*, 109(2), 927-951.
- Kim, E. K., Begeny, J. C., Hida, R. M., Wang, J., Jones, R. A., & Oluokun, H. O. (2018). Publication characteristics and outlets of school and educational psychology scholars around the globe. *Psychology in the Schools*, 55(8), 955-968. https://doi.org/10.1002/pits.22158
- Krampen, G. (2016). Scientometric trend analyses of publications on the history of psychology: Is psychology becoming an unhistorical science? *Scientometrics*, 106(3), 1217-1238. https://doi.org/10.1007/ s1192-016-1834-4
- Krampen, G., Von Eye, A., & Schui, G. (2011). Forecasting trends of development of psychology from a bibliometric perspective. *Scientometrics*, *87*(3), 687-694. https://doi.org/10.1007/s11192-011-0357-2
- Kranzler, J. H., Grapin, S. L., & Daley, M. L. (2011). Research productivity and scholarly impact of APA-accredited school psychology programs: 2005-2009. *Journal of School Psychology, 49*(6), 721-738. https://doi.org/10.1016/j.jsp.2011.10.004
- Li, J., Antonenko, P. D., & Wang, J. (2019). Trends and issues in multimedia learning research in 1996-2016: A bibliometric analysis. Educational Research Review, 28, 100282. https://doi.org/10.1016/j. edurev.2019.100282
- Li, L. L., Ding, G. H., Feng, N., Wang, M. H., & Ho, Y. S. (2009). Global stem cell research trend: Bibliometric analysis as a tool for mapping of trends from 1991 to 2006. *Scientometrics*, 80(1), 39-58. https://doi.org/10.1007/s11192-008-1939-5

- Li, Z., & Ho, Y. S. (2008). Use of citation per publication as an indicator to evaluate contingent valuation research. *Scientometrics*, 75(1), 97-110. https://doi.org/10.1007/s11192-007-1838-1
- Linnenluecke, M. K., Marrone, M., & Singh, A. K. (2020). Conducting systematic literature reviews and bibliometric analyses. Australian Journal of Management, 45(2), 175-194. https://doi.org/10.1177/0312896219877678
- Liu, S. Y., & Oakland, T. (2016). The emergence and evolution of school psychology literature: A scientometric analysis from 1907 through 2014. School Psychology Quarterly, 31(1), 104-121. https://doi. org/10.1037/spq0000141
- Long, H. Y., Plucker, J. A., Yu, Q., Ding, Y., & Kaufman, J. C. (2014). Research productivity and performance of journals in the creativity sciences: A bibliometric analysis. *Creativity Research Journal*, 26(3), 353-360. https://doi.org/10.1080/10400419.2014.929425
- Lovakov, A., & Agadullina, E. (2019). Bibliometric analysis of publications from post-Soviet countries in psychological journals in 1992-2017. *Scientometrics*, 119(2), 1157-1171. https://doi.org/10.1007/s11192-019-03087-v
- Mao, N., Wang, M. H., & Ho, Y. S. (2010). A bibliometric study of the trend in articles related to risk assessment published in Science Citation Index. *Human and Ecological Risk Assessment, 16*(4), 801-824. https://doi.or
- McInerney, D. M. (2005). Educational psychology theory, research, and teaching: A 25-year retrospective. *Educational Psychology*, 25(6), 585-599. https://doi.org/10.1080/01443410500344670
- Milfont, T. L., & Page, E. (2013). A bibliometric review of the first thirty years of the Journal of Environmental Psychology. *PsyEcology, 4*(2), 195-216. https://doi.org/10.1080/21711976.2013.10773866
- Miller, G. E., & Reynolds, W. M. (2003). In W. M. Reynolds & G. E. Miller (Eds.), *Handbook of psychology, vol 7, Educational psychology* (pp. 609-630). John Wiley & Sons, Inc.
- Mintegi, L., Esnaola, I., Diaz, M., & Goni, A. (2011). Fifteen years (1996-2010) of the Revista de Psicodidactica/Journal of Psychodidactics. Revista de Psicodidactica, 16(1), 3-17.
- Mongeon, P., & Paul-Hus, A. (2016). The journal coverage of Web of Science and Scopus: A comparative analysis. *Scientometrics*, *106*(1), 213-228. https://doi.org/10.1007/s11192-015-1765-5
- Penuel, W. R., & Frank, K. A. (2016). Modes of inquiry in educational psychology and learning sciences research. In L. Corno & E. M. Anderman (Eds.), Handbook of educational psychology (3rd edition) (pp. 30-42). Routledge.
- Pressley, M., & Roehrig, A. (2003). Educational psychology in the modern era: 1960 to the present. In B. Zimmerman & D. Schunk (Eds.), Educational psychology: A century of progress (pp. 333-366). Lawrence Fribaum Associates
- Price, K. W., Floyd, R. G., Fagan, T. K., & Smithson, K. (2011). Journal article citation classics in school psychology: Analysis of the most cited articles in five school psychology journals. *Journal of School Psychology, 49*(6), 649-667. https://doi.org/10.1016/j.jsp.2011.10.001
- Reutzel, D. R., & Mohr, K. A. J. (2015). 50 years of Reading Research Quarterly (1965-2014): Looking back, moving forward. Reading Research Quarterly, 50(1), 13-35. https://doi.org/10.1002/rrq.87
- Reynolds, W. M., & Miller, G. E. (2012). Current perspectives in educational psychology. In W. M. Reynolds, & G. E. Miller (Eds.). *Educational psychology, Volume 7 in the Handbook of psychology (2nd ed.)* (pp. 1-22). John Wiley & Sons.
- Roemer R. C., & Borchardt R. (2015). Meaningful metrics: A 21st-century librarian's guide to bibliometrics, altmetrics, and research impact. Association of College and Research Libraries.
- Romeo, M., Yepes-Baldó, M., Boria-Reverter, S., & Merigó, J. M. (2017). Twenty-five years of research on work and organizational psychology: A bibliometric perspective. *Anuario de Psicología*, 47(1), 32-44. https://doi.org/10.1016/j.anpsic.2017.04.002
- Schui, G., & Krampen, G. (2007). On the internationality of educational psychology from the German-speaking countries-scientist- and discipline-centered bibliometric publication and citation analyses. *Zeitschrift fur Padagogische Psychologie*, 21(2), 97-106. https://doi.org/10.1024/1010-0652.21.2.97
- Schui, G., & Krampen, G. (2010). Bibliometric analyses on the emergence and present growth of positive psychology. *Applied Psychology: Health and Well-Being, 2*(1), 52-64. https://doi.org/10.1111/j.1758-0854.2009.01022.x
- Tur-Porcar, A., Mas-Tur, A., Merigó, J. M., Roig-Tierno, N., & Watt, J. (2018). A bibliometric history of the journal of psychology between 1936 and 2015. *The Journal of Psychology, 152*(4), 199-225. https://doi.org/10.1080/00223980.2018.1440516
- Wang, C. C., & Ho, Y. S. (2016). Research trend of metal-organic frameworks: A bibliometric analysis. *Scientometrics*, 109(1), 481-513. https://doi.org/10.1007/s11192-016-1986-2
- Wang, J. Y., Begeny, J.C., Hida, R. M., & Oluokun, H. O. (2020). Editorial boards of 45 journals devoted to school and educational psychology: International characteristics and publication patterns. School Psychology International, 41(2), 110-136. https://doi. org/10.1177/0143034319887522
- Wang, X. R., & Ho, Y. S. (2019). A bibliometric analysis of dance performance reviews in the dance category of the Web of Science. *COLLNET Journal*

- of Scientometrics and Information Management, 13(1), 79-90. https://doi.org/10.1080/09737766.2018.1550036

  Xie, S. D., Zhang, J., & Ho, Y. S. (2008). Assessment of world aerosol research trends by bibliometric analysis. Scientometrics, 77(1), 113-130. https://doi.org/10.1007/s11192-007-1928-0

  Zhang, G. F., Xie, S. D., & Ho, Y. S. (2010). A bibliometric analysis of world volatile organic compounds research trends. Scientometrics, 83(2), 477-492. https://doi.org/10.1007/s11192-009-0065-3
- Zimmerman, B. J., & Schunk, D. H. (Eds.). (2003). Educational psychology: A century of contributions: A project of division 15 (educational psychology) of the American Psychological Association. Routledge.

# Appendix

Supporting Words for 16 Major Research Themes in Educational Psychology Research (2000-2019)

Area/theme	Supporting words
Students	
1. Student engagement and motivation	Motivation, engagement, self-determination theory, achievement goals, intrinsic motivation, autonomy support, achievement motivation, goal orientation, self-determination, student engagement, academic motivation, reading motivation, autonomy, self-efficacy, self-concept, academic self-concept, self-esteem, interest, attitudes.
2. Reading and language development	Reading, reading comprehension, writing, phonological awareness, spelling, vocabulary, literacy, language, text comprehension, communication, morphological, awareness, reading fluency, fluency, bilingualism, early literacy, reading development, phonology, word reading, language development, oral language.
3. Individual variations	Intellectual disability, dyslexia, intellectual disabilities, individual differences, ADHD, diversity, personality, autism, learning disabilities, giftedness, inclusion, perfectionism, special education, gifted, autism spectrum, disorder, disability, learning disability, developmental dyslexia, differences, disabilities, individual-differences.
4. Cognition	Creativity, working memory, intelligence, problem solving, self-regulation, metacognition, cognitive load, cognition, cognitive development, attention, memory, cognitive load theory, critical thinking, executive functions, eye movements, executive function, cognitive, transfer.
5. Affection and emotion	Mental health, depression, anxiety, stress, coping, emotion, test anxiety, well-being, emotions, emotional intelligence, resilience, affect, empathy, emotion regulation, social skills, social competence, life satisfaction, emotional.
Developmental stages	
6. Children	Children, childhood, middle school, elementary school, early childhood, kindergarten, elementary school children, preschool children, preschool children, preschool, primary school, primary education, child.
7. Adolescents	Adolescent, adolescents, adolescence, preadolescent, pre-adolescent, preadolescence, early adolescence, early-adolescent, mother-adolescent, secondary education, high school, secondary school, junior high school students.
8. Adults	Higher education, college students, college, university, adults, adult, young adult, adulthood, vocational education, colleges, universities.
Teaching, learning, and education	
9. Teaching and teacher education	Intervention, training, professional development, teacher education, teaching, teachers, teacher, instruction, early intervention, supervision, feedback, implementation, teacher training, scaffolding, homework, preservice teachers, inservice teachers, student-teacher, teacher burnout, job satisfaction, teacher expectations, teacher perceptions, teacher beliefs, teacher self-efficacy, effective, effectiveness.
10. Learning and education	Learning, learning strategies, collaborative learning, multimedia learning, cooperative learning, approaches to learning, academic achievement, achievement, academic performance, performance, literacy, prior knowledge, knowledge, comprehension, academic, competence, self-regulated learning, skills, skill, expertise, acquisition.
11. Assessment and testing	Assessment, evaluation, screening, curriculum-based measurement, universal screening, formative assessment, summative assessment, identification, test, testing, impact, scores, grade, program evaluation, peer assessment, self-assessment, large-scale assessment, dynamic assessment, behavioral assessment, performance assessment, classroom assessment, student evaluation, evaluation methods, self-evaluation.
12. STEM education	Science education, science, mathematics, mathematics achievement, mathematics education, math, stem, stem education, technology, engineering, scientific reasoning.  ("science education" or "science" or "mathematics" or "mathematics achievement" or "mathematics education" or "mathematics education" or "science" or "mathematics" or "scientific reasoning").
Educational contexts	
13. Socio-cultural diversity	Culture, ethnicity, ethnic, race, racial, social, social class, racism, cultural, socio-cultural, gender, gender differences, gender stereotypes, sex, female, male, English language learners, socioeconomic status, socio-economic status, minority, ethnic identity, ethnic minority, acculturation, multicultural, poverty, immigrant.
14. Family contexts	Parents, parent, parenting, parental, parental involvement, family, mothers, mother, fathers, father, family involvement, family background, family support, parental support, parental attitudes, home, homes, home environment.
15. Learning environments	Bullying, victimization, aggression, social support, cyberbullying, interpersonal, peer victimization, climate, school climate, classroom climate, attachment, relationship, peer, peers, peer support, behavior, behavioral, behavior, challenging behavior, challenging behaviors, discipline, classroom management, violence, teacher-student relationships, teacher support.
Research and measurement	
16. Research and measurement	Reliability, confirmatory factor analysis, meta-analysis, measurement, item response theory, factor analysis, structural equation modeling, measurement, invariance, longitudinal study, differential item functioning, longitudinal, mediation, multilevel modeling, scale development, psychometrics, construct validity, validation, latent, profile analysis, cluster analysis, exploratory factor analysis, methodology, qualitative, research methodology, effect size, scale.